


Squire Hill Road & Long Mountain Road New Milford, Connecticut











Data Collection



- Survey/Mapping
- Wetlands
- Utilities



Due Diligence








- Subsurface Investigations
- Pipe Conditions
- PrivateProperties



Sample Findings – Squire Hill Road



Mature Trees

Deteriorated Pipes




Sample Findings – Long Mountain Road



Mature Trees

Protective Railings

Sensitive Natural Resources



Drainage Conditions



Pavement Conditions



Local Insight

- Residents/Property Owners
- Motorists
- Emergency Services
- Public Works
- Other Stakeholders

Your input is critically IMPORTANT to us.

